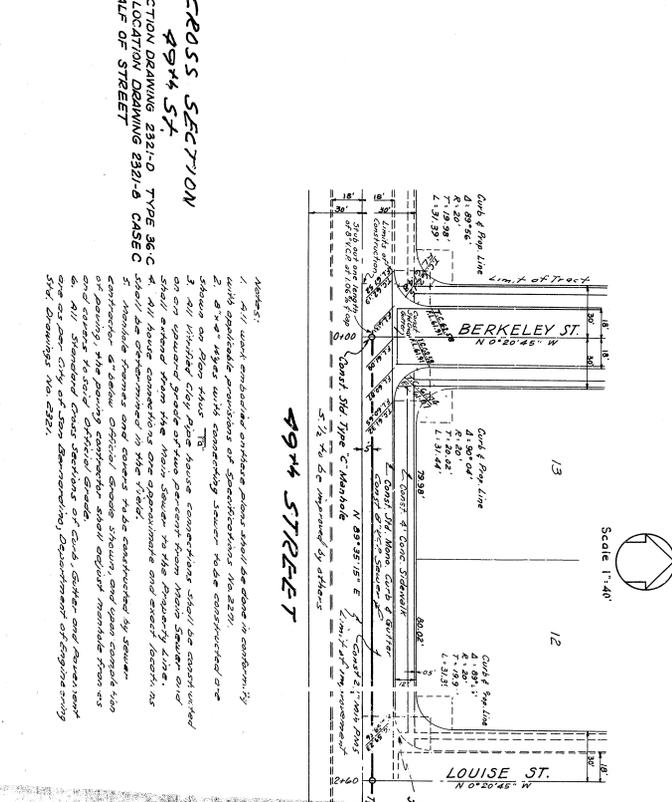
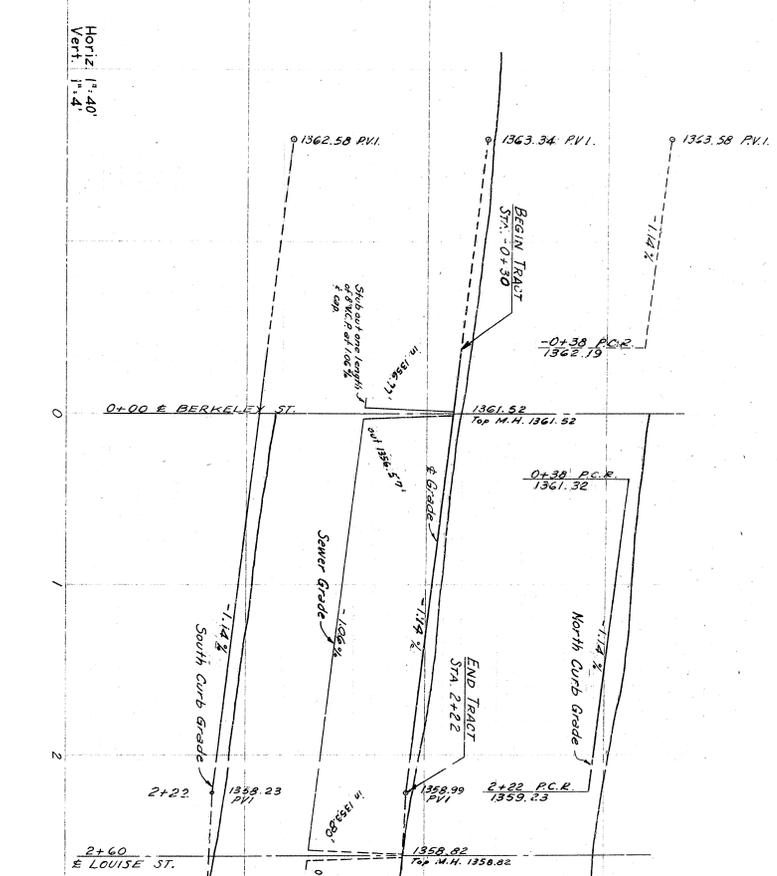
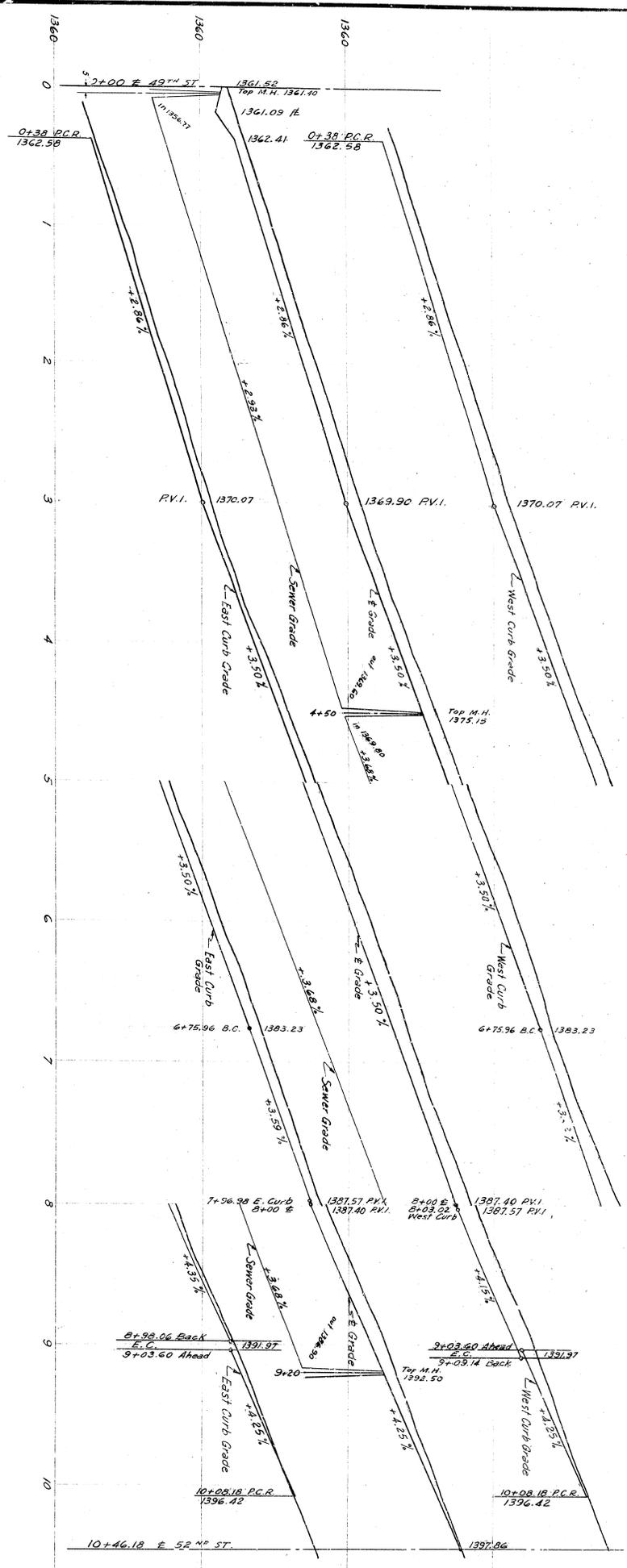


CROSS SECTION DRAWING 2321-D TYPE 36-A
SIDEWALK LOCATION DRAWING 2321-B CASE C
CROSS SECTION (BERKELEY ST.)



CROSS SECTION DRAWING 2321-D TYPE 36-C
SIDEWALK LOCATION DRAWING 2321-B CASE C
NORTH HALF OF STREET
CROSS SECTION

1. All work indicated on these plans shall be done in conformity with applicable provisions of specifications 10, 22, 27, 28, 29, 30, 31, 32, 33, 34, 35, 36, 37, 38, 39, 40, 41, 42, 43, 44, 45, 46, 47, 48, 49, 50, 51, 52, 53, 54, 55, 56, 57, 58, 59, 60, 61, 62, 63, 64, 65, 66, 67, 68, 69, 70, 71, 72, 73, 74, 75, 76, 77, 78, 79, 80, 81, 82, 83, 84, 85, 86, 87, 88, 89, 90, 91, 92, 93, 94, 95, 96, 97, 98, 99, 100.
2. 8" x 8" light with connecting sewer shall be constructed as shown on these plans.
3. All finished clay pipe connections shall be constructed on top ground grade or two pipe connections shall be constructed on top ground grade in the proposed lines.
4. All house connections are approximate and shall be as shown in the field.
5. Manhole frames and covers shall be constructed by sewer contractor. Official design shown, or when complete the contractor shall be determined in the field.
6. All Standard Cast Steel of Curb, Gutter and Manhole one as per City of San Bernardino Department of Engineering Std. Drawings No. 2321.



Horizontal Scale 1"=40'

Horizontal Scale 1"=40'